

# The Antonio

Plots: 41, 42, 45\*, 47\*





925

sq.ft



**Bedrooms** 



Bathrooms



Floors



Parking

Spaces

- Spacious living room with French doors leading to the garden
- Open plan kitchen/dining room
- Generous master bedroom

- Second double bedroom with en-suite bathroom
- Family bathroom

\* end-terrace house

## Viewing by Appointment Only





#### First Floor

Bedroom 1

2.83m x 5.79m 9'4" x 19'0"

**En-suite** 

2.24m x 1.50m

7'4" x 4'11"

Bedroom 2

3.32m x 2.95m

10'11" x 9'8"

Bathroom

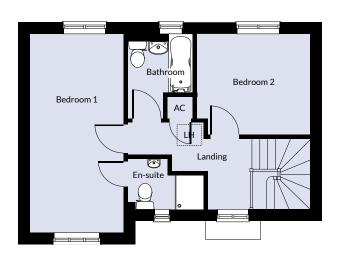
 $1.93 m \times 2.49 m$ 

6'4" x 8'2"

Landing

3.81m x 2.09m

12'6" x 6'10"



#### Ground Floor

Living/Dining Room 3.50m X 5.79m

11'6" x 19'0"

Kitchen

4.56m x 2.95m

14'12" x 9'8"

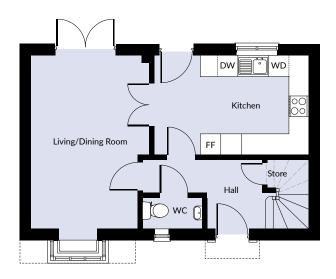
Hall

3.54m x 2.06m

11'8" x 6'9"

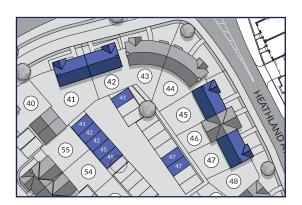
WC

1.78m x 0.95m 5'10" x 3'2"



### Florence Park Phase One Development

A new development of quality, traditional styled 2, 3, 4 and 5 bedroom homes within the desirable village of Tiptree, Essex, CO5 0UH.



Dimensions stated are within 100mm (4") but should not be used as a basis for furnishings, furniture or appliance spaces etc. Dimensions for such purposes must be verified against actual site measurements.